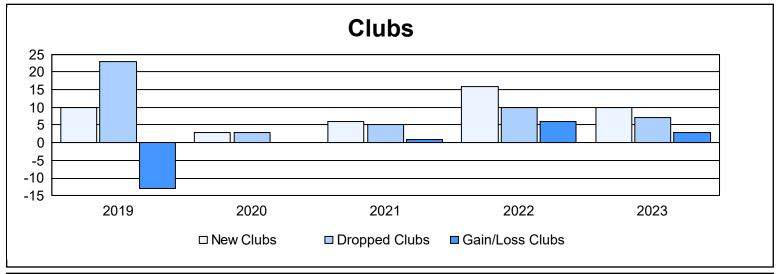
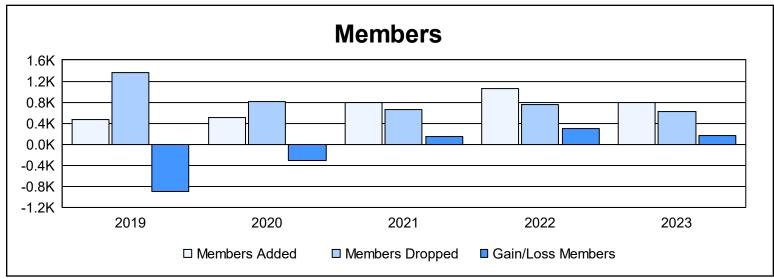
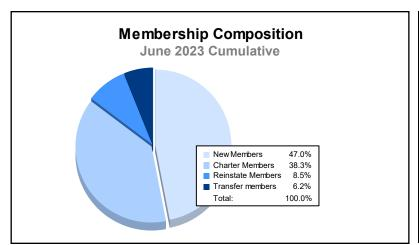
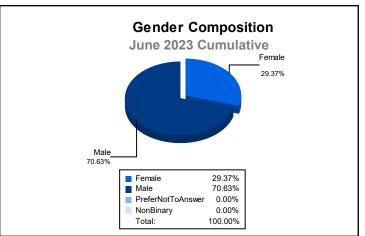
District 3234H2 As of June 2023 Cumulative

Year	New Clubs	Dropped Clubs	Gain/ Loss Clubs	New Members	Charter Members	Reinstate Members	Transfer Members	Total Member Added	Total Members Dropped	Gain/ Loss Members
2018-2019	10	23	-13	153	277	24	8	462	1,356	-894
2019-2020	3	3	0	225	150	45	90	510	811	-301
2020-2021	6	5	1	433	225	103	34	795	654	141
2021-2022	16	10	6	511	435	98	11	1,055	762	293
2022-2023	10	7	3	374	305	68	49	796	625	171
Average	9	10	-1	339	278	68	38	724	842	-118









MBR0065 Page 2 of 2 5/10/2024 0:28:04PM